Parental Ethos Survey Secondary 2019/20

1. Which school does your child attend? *

Number of participants: 77

- (0.0%): Armadale Academy

77 (100.0%): Bathgate Academy ☑

- (0.0%): Broxburn Academy

- (0.0%): Deans Community High School

- (0.0%): Inveralmond Community High School

- (0.0%): Linlithgow Academy

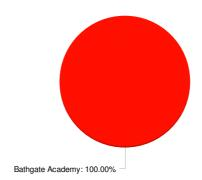
- (0.0%): St Kentigern's Academy

- (0.0%): St Margaret's Academy

- (0.0%): The James Young High School

- (0.0%): West Calder High School

- (0.0%): Whitburn Academy



2. Please select the stage(s) your child is/children are currently in *

Number of participants: 77

77 (100.0%): S1 <<

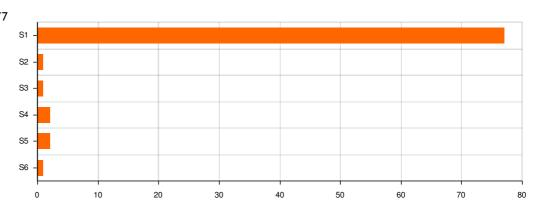
1 (1.3%): \$2

1 (1.3%): \$3

2 (2.6%): \$4

2 (2.6%): S5

1 (1.3%): \$6



3. Does the school ensure that your child(ren) is treated fairly at school *

Number of participants: 77



4. Please respond to how well the school is ensuring that your child(ren)'s learning is progressing well *
Number of participants: 77

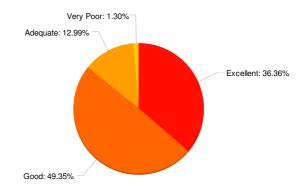
28 (36.4%): Excellent

38 (49.4%): Good

10 (13.0%): Adequate

- (0.0%): Poor

1 (1.3%): Very Poor



5. Please respond to how well the school is ensuring that staff know your child(ren) as an individual and support them well *

Number of participants: 77

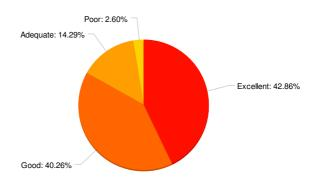
33 (42.9%): Excellent

31 (40.3%): Good

11 (14.3%): Adequate

2 (2.6%): Poor

- (0.0%): Very Poor



6. Please respond to how well the school is ensuring you are kept well informed about your child's progress e.g. formal reports/informal feedback *

Number of participants: 76

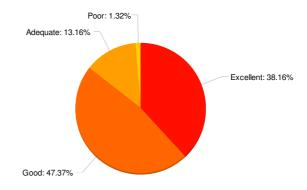
29 (38.2%): Excellent

36 (47.4%): Good

10 (13.2%): Adequate

1 (1.3%): Poor

- (0.0%): Very Poor



7. Please respond to how well the school is ensuring the information you receive about how your child is doing reaches you at the right time *

Number of participants: 76

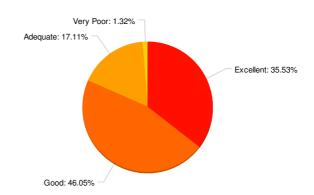
27 (35.5%): Excellent

35 (46.1%): Good

13 (17.1%): Adequate

- (0.0%): Poor

1 (1.3%): Very Poor



8. Please respond to how well the school is ensuring you are kept informed about the work of the school and school events *

Number of participants: 76

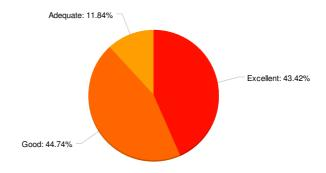
33 (43.4%): Excellent

34 (44.7%): Good

9 (11.8%): Adequate

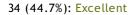
- (0.0%): Poor

- (0.0%): Very Poor



9. Please respond to how well the school is ensuring staff are approachable and welcoming when you have a questions/suggestions/problems? *

Number of participants: 76

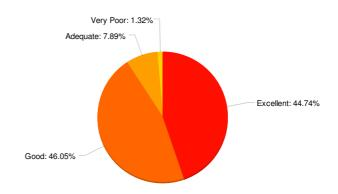


35 (46.1%): Good

6 (7.9%): Adequate

- (0.0%): Poor

1 (1.3%): Very Poor



10. Please rate your overall satisfaction with the school? *

Number of participants: 76

32 (42.1%): Excellent

38 (50.0%): Good

3 (3.9%): Adequate

3 (3.9%): Poor

- (0.0%): Very Poor

